

## Law

**Remember:** Wherever you see this symbol, the accompanying design or design template can be downloaded from the intranet.



UFS Brand Identity Guidelines



### Faculty marketing brand

Faculty marketing brand – This is the primary brand signature that is clearly linked to the university. It is the primary market-facing signature in any communication pertinent to the faculty.

### Application

- All marketing and market-facing communication
- Administrative documentation
- Advertising
- Stationery
- Office signature
- Promotion articles

UNIVERSITY OF THE FREE STATE UNIVERSITEIT VAN DIE VRYSTAAT YUNIVESITHI YA FREISTATA



### Department descriptor

All centres, departments and units linked to the faculty – indicated as text locked into the faculty marketing brand.



### Faculty affiliation brand

Faculty affiliation brand - The symbol is a more pictorial depiction of the faculty function and is used as a secondary symbol in conjunction with the UFS marketing brand on selected applications. These historic symbols have been amended to follow a unified design style.

### Application

- As a secondary symbol on selected marketing material
- Selected promotional applications

### Example: Faculty affiliation logo





Faculty affiliation logo - To be used in the absence of the faculty marketing brand mark. Preferably on internal documents.

### Faculty affiliation icon



Faculty affiliation icon - To be used in conjunction with the faculty marketing brand mark.

### Faculty colour formulas

pantone® 193 C	C M Y B	2% 100% 60% 11%	R 187 G 19 B 62 Hex: BB133E
Pantone® 2768 C	C M Y B	100% 83% 0% 56%	R 15 G 32 B 75 Hex: 0F204B
Pantone® 187 C	C M Y B	8% 100% 79% 28%	R 167 G 25 B 48 Hex: A71930



### 7.2 Typography

### Primary typography

The primary alphanumeric typeface is used for all corporate and marketing communication applications, such as stationery, brochures, marketing collateral, signage, etc. Within the context of Leitura Sans, we employ four styles in the font family. The font is selected for its simple, clear, modern, and elegant characteristics.

"The quick brown fox ..." is a sentence that contains all characters.

### The quick brown fox jumps over the lazy dog

AA

### Leitura Sans: Corporate and marketing communication

LEITURA SANS 1

abcdefghijklmnopqrstuvwxyz ABCDEFGHIJKLMNOPQRSTUVWXYZ 1234567890@#%&{}[](.,;:!?)<>\*^

LEITURA SANS 2

abcdefghijklmnopqrstuvwxyz ABCDEFGHIJKLMNOPQRSTUVWXYZ 1234567890@#%&{}[](.,;:!?)<>\*^

LEITURA SANS 3

abcdefghijklmnopqrstuvwxyz ABCDEFGHIJKLMNOPQRSTUVWXYZ 1234567890@#%&{}[](.,;:!?)<>\*^

LEITURA SANS 4

abcdefghijklmnopqrstuvwxyz ABCDEFGHIJKLMNOPQRSTUVWXYZ 1234567890@#%&{}[](.,;:!?)<>\*^

#### LEITURA SANS ITALIC 1

abcdefghijklmnopqrstuvwxyz ABCDEFGHIJKLMNOPQRSTUVWXYZ 1234567890@#%&{}[](.,;:!?)<>\*^

#### LEITURA SANS ITALIC 2

abcdefghijklmnopqrstuvwxyz ABCDEFGHIJKLMNOPQRSTUVWXYZ 1234567890@#%&{}[](.,;:!?)<>\*^

LEITURA SANS ITALIC 3

abcdefghijklmnopqrstuvwxyz
ABCDEFGHIJKLMNOPQRSTUVWXYZ
1234567890@#%&{}[](.,;:!?)<>\*^

LEITURA SANS ITALIC 4

abcdefghijklmnopqrstuvwxyz ABCDEFGHIJKLMNOPQRSTUVWXYZ 1234567890@#%&{}[](.,;:!?)<>\*^



### Secondary typography

Arial is used as the font for electronic or digital communication, such as PowerPoint presentations, documents, letters, email contents, and as the website font, where text cannot be set as an image.

Arial is used because it is the closest font to Leitura available on the average computer or digital environment, so the brand font does not default to another online font that does not match the brand image.

The quick brown fox jumps over the lazy dog

# aA

### Arial

abcdefghijklmnopqrstuvwxyz ABCDEFGHIJKLMNOPQRSTUVWXYZ 1234567890@#%&{}[](.,;:!?)<>\*^

### Arial Bold

abcdefghijklmnopqrstuvwxyz ABCDEFGHIJKLMNOPQRSTUVWXYZ 1234567890@#%&{}[](.,;:!?)<>\*^ Arial Italic

abcdefghijklmnopqrstuvwxyz ABCDEFGHIJKLMNOPQRSTUVWXYZ 1234567890@#%&{}[](.,;:!?)<>\*^

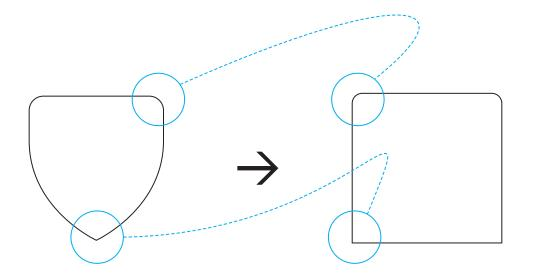
### Arial Bold Italic

abcdefghijklmnopqrstuvwxyz ABCDEFGHIJKLMNOPQRSTUVWXYZ 1234567890@#%&{}[](.,;:!?)<>\*^



### 7.3 Graphic shapes and devices

The general distinction of the basic shapes – utilised for text, image or iconography, is derived from the shape of the shield. The shield has both pointed and rounded corners and is simply the rationale for the combination of pointed and rounded corners of the shapes. These shapes can be pulled and stretched, as well as appear in various colours, depending on the function thereof.







### UFS Brand Identity Guidelines

### 7.4 Co-branding

The co-branding relationship depends on whose brand is the primary one. Assuming the university is the primary party, and the secondary party is co-branding with the university, two rules apply:

- 1. The university brand is first in order of appearance or prominence where more than one brand is involved.
- 2. The relationship between the branding size of the university's logo and another logo is at most on a scale of 1:1 (university: other) or reduced to 70% (1:0.7) of the university's logo.

#### www.ufs.ac.za

Inspiring excellence, transforming lives through quality, impact, and care.



UNIVERSITY OF THE FREE STATE UNIVERSITEIT VAN DIE VRYSTAAT YUNIVESITHI YA

UFS LAW FREISTATA

UFS

LAW



#### +27 51 401 9111 | info@ufs.ac.za | www.ufs.ac.za

Inspiring excellence, transforming lives through quality, impact, and care.

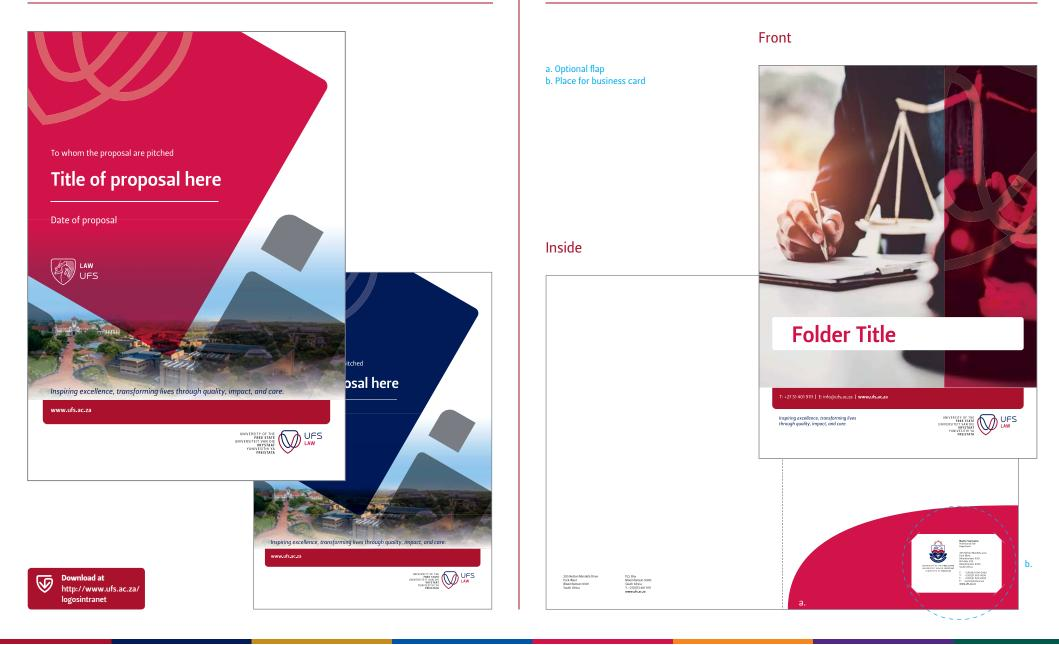


100%

100%



### 7.5 Proposal documents



7.6 Folders

### 7.7 Stationery

With faculty stationery, there are three dynamics that differentiate itself from the general marketing stationery, namely:

- 1. The colour bar at the top must match the faculty colour
- 2. We use the designated faculty marketing brand
- 3. The faculty affiliation icon is positioned next to the contact details

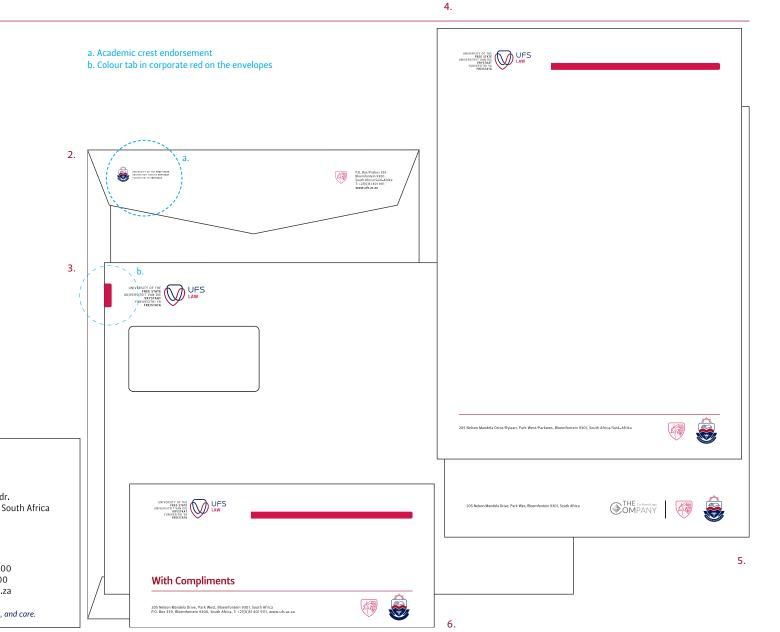
The **Arial font** is used throughout in business communication, as well as in the footer.

Examples of stationery shown on this page are:

- 1. Business card
- 2. Envelope, back view
- 3. Envelope, front view
- 4. Letterhead

1.

- 5. Letterhead co-branding
- 6. Compliments card



Department 205 Nelson Mandela dr. Bloemfontein, 9300, South Africa UNIVERSITY OF THE FREE STATE z UNIVERSITEIT VAN DIE VRYSTAAT YUNIVESITHI YA FREISTATA 05 LAW C: +27 (0) 82 000 0000 T: +27 (0) 51 000 0000 VISION E: SurnameN@ufs.ac.za www.ufs.ac.za Inspiring excellence, transforming lives through quality, impact, and care.

Name Surname Professional Title

### 7.8 Advertisements

### Standard A-sized advertisements

- Distinction between general university and faculty-related advertising relies strongly on the use of colour to differentiate.
- The examples on this page explore both image and text-only type print advertisements.
- This design is applicable to A5-, A4- and A3-size portrait adverts.
- The use of colours is limited to the university's corporate colours, namely red (Pantone 187), blue (Pantone 2768), grey (Pantone Cool Grey 8C) and the specific faculty colour.

#### Example: Standard A-sized landscape advertisements



#### Example: Standard A-sized portrait advertisements



### Long horizontal advertisement

- · Long horizontal adverts are dealt with in the same manner as other applications in terms of the brand mark, text, grid, and device usage.
- The opportunity exists to make an impact with the headline. Make it a good one.
- Language should suit the language of the selected publication.

#### Example: Long horizontal advertisement



Slim vertical advertisement

- In extreme cases, such as the slim vertical advertisement where space is at a premium, the strip is adjusted to meet the design challenge.
- The strip runs up to the left edge of the advert freeing up more space in the strip for contact information.
- · The right side of the strip is still treated the same as on other marketing material, with the marketing logo lining up on the right side of the strip.

The web address takes priority in the strip. Other contact information can be included in the advertisement itself.





Example: Slim vertical advertisement

UFS

### 7.8 Advertisements

#### Example



### The UFS is always looking for new talent

The University of the Free State (UFS) creates opportunities and growth through leading, learning and teaching, focused research, and impactful engagement with society. Situated in the heart of South Africa, our character of caring and diversity translates into an outstanding university experience.

#### **Department of Research Development**

DIRECTOR: RESEARCH AND INNOVATION FINANCE

Job ID: 3967

**Appointment:** Post level 5 – Contract appointment: 5 years, with the possibility of reappointment for a further term.

Assumption of duties: As soon as possible.

Closing date: 19 September 2021.

Salary: The salary scale is available on request. For any further enquiries, please feel free to contact 051 401 9737/9003 or email: JonesEY@ufs.ac.za

For the full advertisement, please visit our website at **www.ufs.ac.za/templates/vacancies** 

FREE STAT UNIVERSITEIT VAN DI VRYSTAA

T: +27 51 401 7705/7267 | www.ufs.ac.za

Inspiring excellence, transforming lives through quality, impact, and care.

### 7.9 Event Menu and Programme

#### Examples





### 7.10 Brochures

This would probably be the most commonly used vehicle for any marketing communication. It is concise, simple, and cost-effective. The standard DL format is preferred, because it conforms to the DIN standard for paper sizes (A6 / A5 / A4 / A2 / etc.) and this means that reproduction optimises paper use and cost.

Where possible, implement the following taglines in your design:

- Quality, impact, care
- Outstanding university experience
- · Graduates, thinkers, leaders
- Leading teaching
- Leading success rates
- Global best practice
- · Research theory, and teaching
- Highly employable graduates
- · We identify potential
- Invested in ubuntu
- Opportunity and growth
- We unleash potential
- Invested in success
- · Invested in human happiness
- Character of caring
- · Character of diversity

#### Example: A4 fold to DL-sized leaflet



through quality, impact, and care.

www.ufs.ac.za



#### Heading In This Space

Ex et laborecte volorat magnis illores sequae por aliberum voluptat od que voluptatist ex escitate vid quae ditatin cipicae volorit vollaudae volore volorem fugitis voluptatis expere magnime ndundeliqui sunt voluptatibus ex eum qui aces eum coribere neceperi aut quid que et exerias venderrovid eum que laborrum et la quae nihici dolorum fugiae consequam, simus, que ped quates aces sundam quaessin nis etur?

#### Ex et laborecte volorat magnis

Ex et laborecte volorat magnis illores sequae por aliberum voluptat od que voluptatist ex escitate vid quae ditatin cipicae volorit vollaudae volore volorem fugitis voluptatis expere magnime ndundeliqui sunt voluptatibus ex eum qui aces eum coribere neceperi aut quid que et exerias venderrovid eum que laborrum et la quae nihici dolorum fugiae consequam, simus, que ped quates aces sundam quaessin nis etur?

#### Ex et laborecte volorat magnis

Ex et laborecte volorat magnis illores sequae por aliberum voluptat od que voluptatist ex escitate vid quae ditatin cipicae volorit vollaudae volore volorem fugitis voluptatis expere magnime ndundeliqui sunt voluptatibus ex eum qui aces eum coribere neceperi aut quid que et exerias venderrovid eum que laborrum et la quae nihici dolorum fugiae consequam, simus, que ped quates aces sundam quaessin nis etur?

Aliberum voluptat od que voluptatist ex escitate vid quae ditatin cipicae volorit vollaudae volore volorem fugitis voluptatis expere magnime ndundeliqui sunt voluptatibus exerias venderrovid eum que laborrum et la quae nihici dolorum fugiae consequam, simus, que ped quates aces sundam quaessin nis etur. Fugitis voluptatis expere magnime ndundeliqui sunt voluptatibus ex eum qui aces eum coribere neceperi aut quid que et exerias venderrovid eum que laborrum.

### 7.11 Posters

The poster on this spread explores a few scenarios of typographic messaging and pictorial applications. One should always assess the position of the poster (internal wall or notice board, or perhaps a streettype poster aimed at passing traffic). Different

#### Example: A2-sized poster

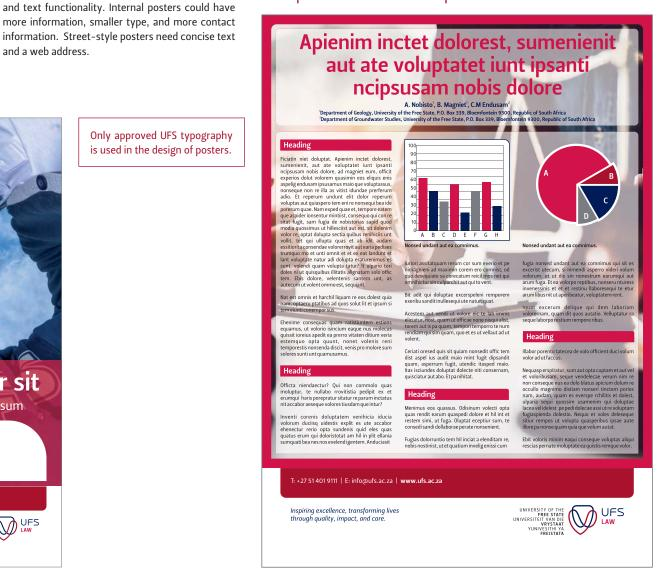


positions would require different scenarios of layout

and a web address.

Only approved UFS typography is used in the design of posters.

#### Example: A0-sized academic poster



UFS Brand Identity Guidelines

### 7.12 Pull-up banners



Inspiring excellence, transforming lives through quality, impact, and care.




This is the recommended size for applying the corporate strip on an 850 mm by 2 000 mm sized pull-up banner.

### 7.13 Teardrop banners

### 7.14 Feather banners





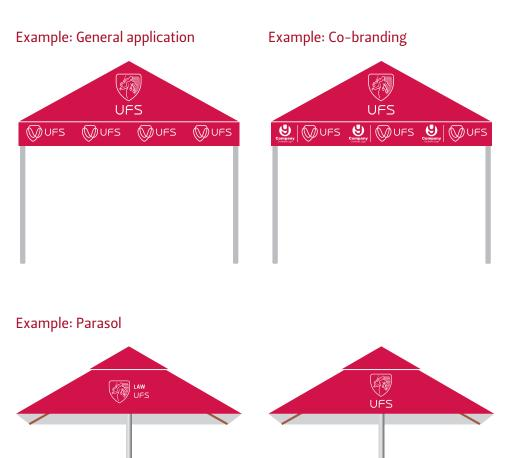
### 7.15 Pop-up A frames





### 7.16 Gazebo and Parasol

Outdoor exhibition and event branding can employ various applications, such as the examples on this page. In these cases, a dominant colour plays an important role.



### 7.17 Billboards

### 7.18 Vehicle branding

Billboards are viewed by people of all languages, unlike the print adverts. Simple large text and a blue background are recommended. White text on a dark background is always more visible from a distance. Only the web address appears in the red strip. Only approved UFS typography is used in the design of posters.











### 7.19 Banner wall





Example 4 GUFS UFS UFS UFS UFS Law Law Law Law WUFS WUFS WUFS WUFS Law Law Law Law WUFS WUFS WUFS WUFS Law Law Law Law AUFS AUFS AUFS AUFS AUFS Law Law Law Law WUFS UFS WUFS WUFS

148

UFS

Ô

UFS

UFS

UFS

UFS

UFS

4

UFS

4

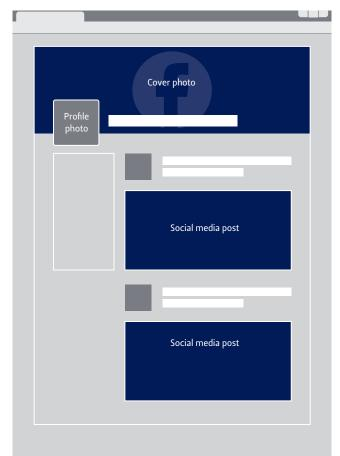
UFS

#### - UFS Brand Identity Guidelines

### 7.20 Digital platforms

### Social media – Facebook

### Facebook layout



Please <u>click here</u> for the complete Digital Guidelines located on the UFS Intranet. Examples: Profile photos




#### Examples: Cover photos



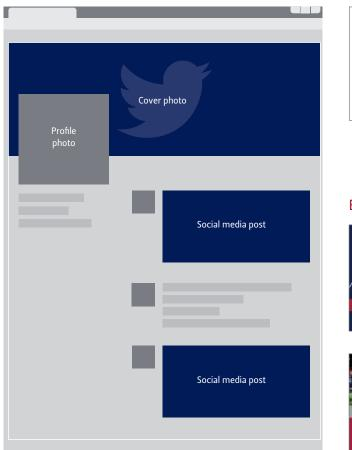
#MentalHealthMatters

Examples: Social media posts



### Social media – Twitter

### Twitter layout



Examples: Profile photos



#### Examples: Cover photos





Examples: Social media posts



We Salute Our women of quality Our women making an impact Our women who care


#UFSWomen



Please <u>click here</u> for the complete Digital Guidelines located on the UFS Intranet.

### Social media – YouTube

### YouTube layout



Examples: Channel icon



Examples: Video thumbnail



### Examples: Channel cover photos




Please <u>click here</u> for the complete Digital Guidelines located on the UFS Intranet.



### 7.20 Digital platforms

### Social media – Instagram

### Instagram layout



**Examples: Instagram stories** 




### Examples: Profile image



Examples: Photos

Return




Please click here for the complete Digital Guidelines located on the UFS Intranet.

### 7.20 Digital platforms

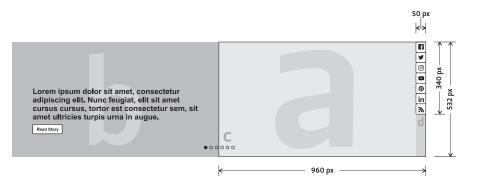
### Website home page spotlight The hero image at the top of the UFS home page and faculty pages.

- a) The main focus of your photo or design should fall in the area designated as (a) on the diagram. This is the safe area of your spotlight design.
- b) The 'Read Story' button and heading is contained in the area designated as (b), and therefore your design should avoid placing any import or necessary information in this area. It will most likely be covered by the button and heading if you do.
- c) The navigation buttons located at the bottom centre of the spotlight, marked as (c), should also be kept in mind when doing you design. Avoid placing any text at the bottom centre.
- d) Keep in mind that the social media links, indicated as (d), will cover a small portion of your design on the right-hand side of the spotlight.



### UFS website home page spotlight - half design

- a) Your photo or design will appear in the right-hand side of the spotlight, designated as (a) on the diagram.
- b) The 'Read Story' button and spotlight heading is contained in the left-hand side of the spotlight, next to your photo or design, in the area designated as (b). These elements will not influence your layout with the half-page design.
- c) The navigation buttons located at the bottom centre of the spotlight, marked as (c), should also be kept in mind when doing your design. Avoid placing any text at the bottom left.
- d) Keep in mind that the social media links, indicated as (d), will cover a small portion of your design on the right-hand side of the spotlight.



Final artwork should please be supplied as follows:

- JPG image file format
- 960 pixels wide
- 532 pixels high
- Resolution of 120 dpi
- RGB colour mode

### 7.21 Videos

### Video clips

### Video-clip bookend

Video bookends are short introductory and outgoing video clips that are placed at the end of video clips on the UFS social media platforms. These clips are used to emphasise the UFS brand.



### Lower thirds



### 7.22 Microsoft Teams webinar banner

### Example 1



### Example 2

LAUNCH OF THE COMMUNITIES OF PRACTICE FOR ENGAGED SCHOLARSHIP (COPES)



Please <u>click here</u> for the complete Digital Guidelines located on the UFS Intranet. Final artwork should please be supplied as follows:

- JPG image file format
- 918 pixels wide
- 120 pixels high
- Resolution of 120 dpi
- RGB colour mode

### 7.23 Web resources

### Web documents

All documents uploaded as a resource on the UFS website

- must be in PDF format (for security reasons);
- must be in Arial font, with a recommended font size of 12 points;
- must have a university/faculty/department/ unit logo or letterhead centred at the top of the page, which should not be distorted in any way (see examples). Logos and templates can be downloaded from http://bit.ly/ufsbrand;
- must contain only corporate font colours (including the faculty colour). This includes graphics; and
- must be professionally language edited before submission (consult http://bit.ly/ufsstyle).



#### GUIDELINES

#### 1. INTRODUCTION AND BACKGROUND

Pore, quo blandis andis ad enectio nsectore, alitium, verrupt atempor iatem. Et aliquae. Ovit am eriat repta volesti usdaeped magnihit laborro experum aut remolor emodior umenis adi inus si bera quam as excepernatem autatum quae arit a volo cum sustion poreperepel mo eaquias eaquameturis et lab inctur soluptatur?

Harum re qui aliqui nescide llique et vendund ictempedi ad ut acepera tatibus accatem olupta dem accus am as dolute ius excere none nullaces dolorrore sitiost, si quiam, nonsequibus, coriam que endam verovidem. Bit aut lacipiendae. Git, untibus dolupta ipsum quatur?

Poressu ndenisit mil etur, cus etur, te andant estia dolori ut labor moluptatur? Enderios et excessi, josa qui blam enti si repero qui dolorep eruptaspit deliquo eatiis maximus que aut et, soluptatas idellestius, utet et hiciam, qui de um, tem fuga. Itaepel entisqui dus et ili as corae. Hent aliqui tem rest, aut ex e il di qui aut dolendae velliqui te explatem re nem litet dolo dolorem labo. Uditias denis est que nectet quunt utaspid quia venderum, natem eosam fugit altito estibus, officima con ped experspit, sume di occuptas eum nostet es sum re voloratis ratius earunt quam quatur aliquatur?

Ucipsa dolecta ant ium nimenda ecuptatibus acessi nos qui ad quam dellaci enditio officiet, ut listion nus, nonsendebis re consed ut voloria dolum aut voluptatem facearum ea qui doloris am laccuptatium sima nusam, consequ assedit, eventeti, idelentis re ped unte et od quis ra necatiis quis mo od modis doluptatat laborerum ipsam cor aut et volupta venem ut quis sunt moluptatur? Itaturi onsequisimi, et qui sitaqui ut lacemam qui dolesci sequis et min cone porpos nimporem volorum sanistium ex eum si demquis si albus excea susdae idis sim fuga. Nem remguatur?

#### 2. DEFINITION OF TERMS

Igenda comnis et vel incimpedit alita voluptat exerior sitio volor sinciandi quam enetur minvelliqui volum harumqui corist, ani nullore pratibearum quosserro blandis molorepe molorep ratur? Aquiae exerume ndant.

Ugit optur? Ovit faccull uptatent eatem quam ium apit, sum alisti berum fugit et labo. Namus dolorpo rerferibus ex et verumquisit quo cus as verferferia que ex explignihit id minim fuga. Eprae voluptaqui con pedi aut am etur minvelibus ped untiati oristotatium sint es audamet lit officidis et estor miligenda poreperum consequ asperuptas corepel itius.

Cia voluptat vella quiam, officit aut re, sitiisqui con conesti onsequae aut omnihit et duciisime pa quo ilitior re con consectibus alibusdae volorestiant eum eum id quatatem repudaeris cus, simus, es ea duciis moloria quiaere dolest, sequi volori simpor seque miniatiam erspis dus sant inulparcipsa denectem ea dolumi d quos minimpor porerro vellorit omnis dolor sequia debistio quissus vent re cume ducilit quibusci di cullenis dolorerro denet labo. Nam, sit, qui res diciiscim ipitatuscium rehendenim solor sim restione isque pore dolorum nulpa ni doluptusande velique num, voluptas autemporese iusandi siminvendi ut fugit, sin cum aut pra doluptur, conet moditat aut ullupti stotaquatur ad que voles nobites ciatibus.

Dolorro dolorenda nis doluptatae non et, non re, nostiatiis explici taspere sunt.



#### Important information

#### 1. INTRODUCTION AND BACKGROUND

Pore, quo blandis andis ad enectio nsectore, alitium, verrupt atempor iatem. Et aliquae. Ovit am eriat repta volesti usdaeped magnihit laborro experum aut remolor emodior umenis adi inus si bera quam as excepernatem autatum quae arit a volo cum sustion poreperepel mo eaquias eaquameturis et lab inctur soluptatur?

Harum re qui aliqui nescide llique et vendund ictempedi ad ut accepera tatibus accatem olupta dem accus am as dolute lus excere none nullaces dolorrore sitiost, si quiam, nonsequibus, coriam que endam verovidem. Bit au tacipiendae. Git, unitous dolupta jeum quatur?

Poressu ndenisit mil etur, cus etur, te andant estia dolori ut labor moluptatur? Enderios et excest, jasa qui blam enti si repero qui dolorep eruptaspit deliquo eatiis maximus que aut et, soluptatas idellestius, utet et hiciam, quid eum, tem fuga. Itaepel entisqui dus et ilit as corae. Hent aliqui tem rest, aut ex el id qui aut dolendae velliqui te explatem re nem litet dolo dolorem labo. Uditas denis est que nectet quunt utaspid quia venderum, natem eosam fugit altito estibus, officima con ped experspit, sume di occuptas eum nostet es sum re voloratis ratius earunt quam quatur aliquatur?

Ucipsa dolecta ant ium nimenda ecuptatibus acessi nos qui ad quam dellaci enditio officiet, ul tistion nus, nonsendebis re consed ul voloria dolum aut voluptatem facearum ea qui doloris am laccuptatium sima nusam, consequ assedit, eventet, idelentis re ped unte et od quis ra necatiis quis mo od modis doluptatat laborerum ipsam cor aut et volupta venem ut quis sunt moluptatur? Itaturi onsequisimi, et qui sitaqui ut lacernam qui dolesci sequis et min cone porpos nimporem volorum sanistium ex eum si demquis si albus excea susdae idis sim fuga. Nem remquatur?

#### 2. DEFINITION OF TERMS

Igenda comnis et vel incimpedit alita voluptat exerior sitio volor sinciandi quam enetur minvelliqui volum harumqui corist, ani nullore pratibearum quosserro blandis molorepe molorep ratur? Aquiae exerume ndant.

Ugit optur? Ovit faccull uptatent eatem quam ium apit, sum alisti berum fugit et labo. Namus dolorpo rerferibus ex et verumquist quo cus as verferferia que ex explignihit id minim fuga. Eprae voluptaqui con pedi aut am etur minvelibus ped untiati oristotatium sint es audamet lit officidis et estor miligenda poreperum consequ asperuptas corepel titus.

Cia voluptat vella quiam, officit aut re, sitiisqui con conesti onsequae aut omnihit et duciisime pa quo ilitior re con consectibus alibusdae volorestiant eum eum id quatatem repudaeris cus, simus, es ea duciis moloria quiaere dolest, sequi volori simpor seque miniatiam erspis dus sant inulparcipsa denectem ea dolum id quos minimpor porerro vellorit omnis dolor sequia debistio quissus vent re cume ducilit quibusci di cullenis dolorerro denet labo. Nam, sit, qui res diciiscim ipitatuscium rehendenim solor sim restione isque pore dolorum nulpa ni doluptusande velique num, voluptas autemporese iusandi siminvendi ut fugit, sin cum aut pra doluptur, conet moditat aut ullupti stotaquatur ad que voles nobites ciatibus.

Dolorro dolorenda nis doluptatae non et, non re, nostiatiis explici taspere sunt.

Download at http://www.ufs.ac.za/ logosintranet

### 7.24 PowerPoint presentations

Presentation templates are available electronically. Consistency of the basic elements such as layout, use of the red colour strip, and position of the applicable brand mark is what will characteristically tie the various presentations together. The PowerPoint template is available on the intranet.



- sunt, nosa deligendis quia invel etur, atis quia voloresti berum qui nobisti am velicidunto et que volenis quatet quia as exerori tionseque qui beris sum facernam hil molo vellaboreium dolupta simaximi, volliqui consequ atinis moluptae ea plabor aut as.
- Voluptibus pora dendebit ut as nonet, optam nonem voluptas et alis idia corum quide explit doluptae
  officilla volesti omnim con re porerum exeriores estrum resed mil molupta speribus qui nem si
  consequ istecta eperchilit es repro quam quisquas dit ellorum inient latusae. Aquo que rem rem. Ficiis
  int, esci saestoris re doluptaqui aut odicia quam, officium rerero quia id que sitatus ut laborat quidunt
  quiandebis aut officiatem et res vent vent.





### 7.25 Electronic invitations

### A4 General invitation in Microsoft PowerPoint



Download at http://www.ufs.ac.za/ logosintranet