## A UoT-PERSPECTIVE:

# TUT, STUDENT ENGAGEMENT AND IMPROVING UNDERGRADUATE STUDENT SUCCESS

Dr E van Heerden (Director)

Student Development and Support (SDS)

CHE Colloquium

5 March 2010

Live your life. Create your destiny.





## **Contextual factors of the TUT-SASSE 2009-project**

## Post merger phase:


- one faculty per learning site - year of serious staff and student unrest

## Multi-campus environment

- 9 learning sites with 7 faculties + 56 departments
- An enrollment target of 56000 students (only 4000 distance ed)



sampling!





## **TUT-SASSE-Survey 2009:**

- Surveyed 1996 students across all learning sites within 10 days
  - 790 first year students + 1126 senior students + 27 from block courses
- 45% male and 55% female
- reasonable spread of languages
  - representative of the undergraduate population

Why such effort and emphasis on sampling?







## **TUT**: an evidence-based approach to student success

### The University took a few critical steps:

DVC TLT established a comprehensive Unit called

#### HIGHER EDUCATION DEVELOPMENT AND SUPPORT

• Academic Committee established a standing sub-committee:

#### STUDENT SUCCESS RATE SUB-COMMITTEE







## TUT: an evidence-based approach to student success (2)

#### HIGHER EDUCATION DEVELOPMENT AND SUPPORT

Four key environments consolidated ad correctly aligned:

- **✓** Student Development and Support
- ✓ Curriculum Development (incl academic staff development)
- ✓ Cooperative Education
- ✓ Educational Technology (TLwT)



## TUT: an evidence-based approach to student success (3)

Academic committee: SUCCESS RATE SUB-COMMITTEE

Mandate: to investigate and lead in the analysis, approach and effective address of student success rates in the University

- Composed of :
  - Specialists in the HEDS environment (curriculum, assessment A highly specialised and focussed team development; academic staff development: educational technology)
  - Institutional spread of ownership - Facul
  - Facul
  - and statisticians - Resea

## **TUT** and student success rates

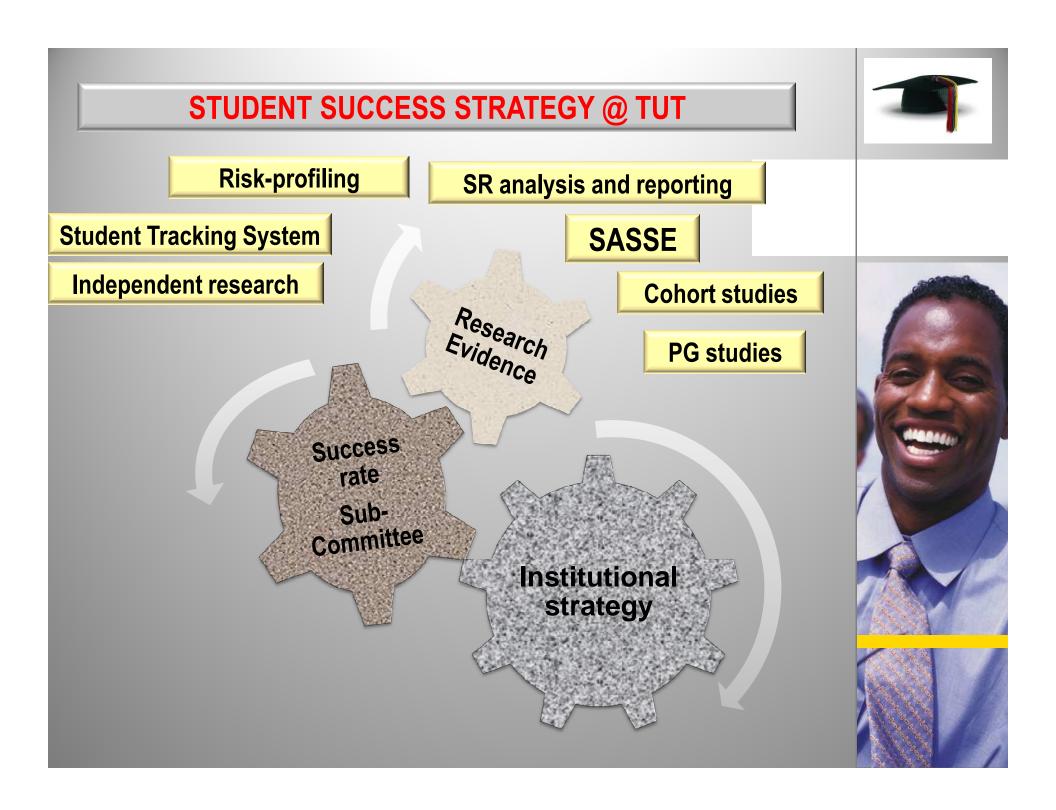
Allen Rubin (2008): "Easier said than done"

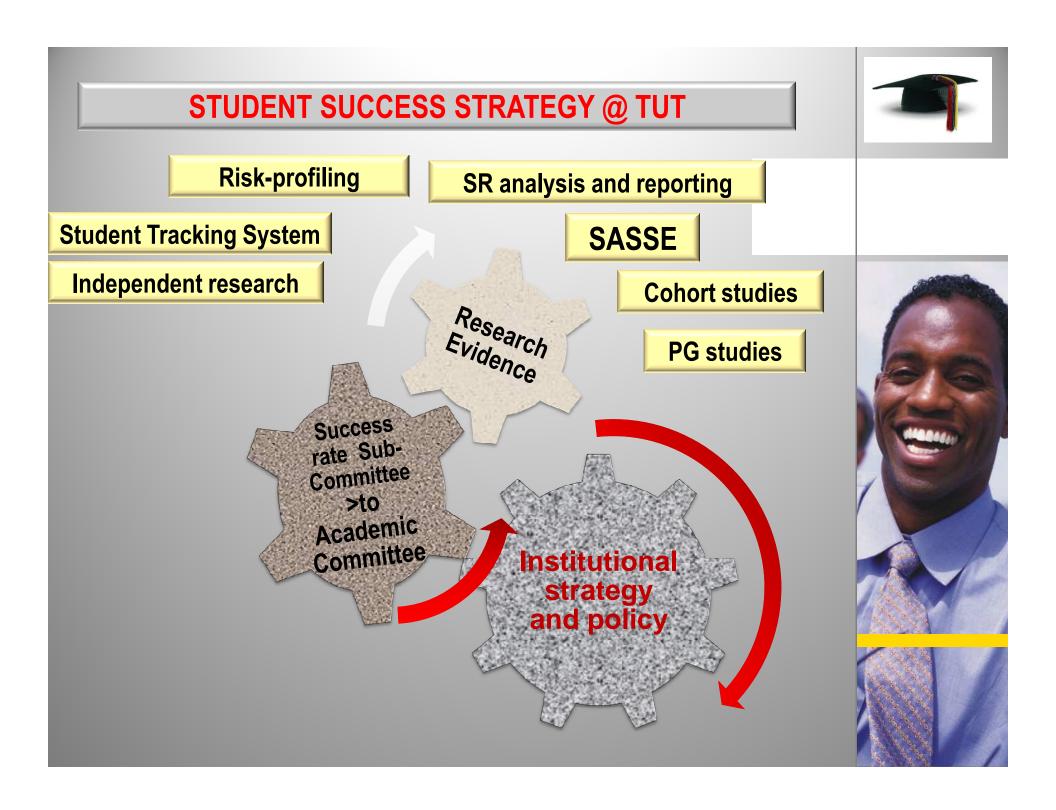
## Two key perspectives for an evidence based practice:

- It is a process that includes locating and appraising credible evidence as part of practice decisions
- It is a way to designate certain interventions as empirically supported under certain conditions

Rubin, A (2008). Practitioners Guide to using research for evidence based-practice.

New Jersey, Wiley & Sons





## Higher Education Development and Support: > SDS



Tshwane University of Technology We empower people	2003	2004	2005	2006	2007	2008	2009?
Success rates	65,12%	64,68%	67,09%	70,25%	70,78%	72,0%	
Headcount enrolments	45 368	50 933	49 785	48 168	47 942	49 852	





## STUDENT SUCCESS: CONTINUED CHALLENGES FOR TUT

- Entrench successful initiatives (SRS 10111)
- Shifting the paradigm: underprepared student to prepared university
- Collaboration and partnership
- Revisiting the curriculum: incorporating the co-curriculum
- Review institutional priorities based on evidence
- Review institutional values based on evidence
- Contextualise quality assurance acticvities

## STUDENT SUCCESS: Ongoing projects @ TUT



- **Risk profiling** of all first time entering students
- # Implementation of the **Student Tracking System**(early identification and continuous monitoring)
- Departmental analysis and reporting on subject success rates
- Institutional survey of Faculty staff re factors impacting on student success (staff engagement!)
- **Foundation programme** longitudinal study
- Revision of Academic Plan
- New/ Evidence based Policy revision:
  e.g. Teaching and Learning Materials

Facing up to the challenge: Student Success in HE

