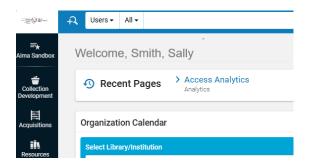
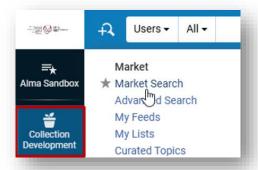


How to order resources on the Rialto Marketplace

- Navigate to any browser (Google Chrome/ Safari, Firefox or Microsoft Edge)
- Type in the URL: https://ufs.alma.exlibrisgroup.com/SAML
 - Note: Login using your UFS username and password



- Click Collection Development
- Click Market Search



• Add either the Title or ISBN

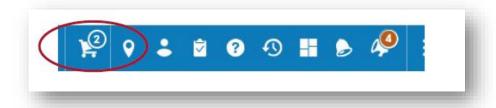




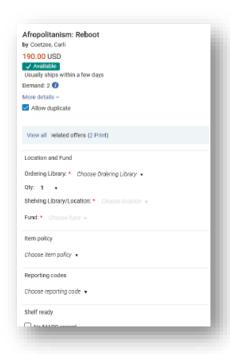
Once you've found your title, click on Add to cart



Once done, go to your cart



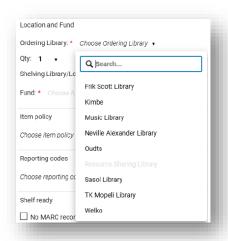
· Click on each title to complete the requested fields



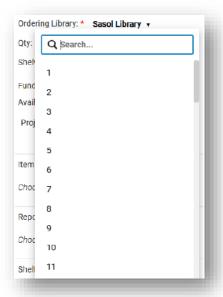
Page 2 of 6



Select your library

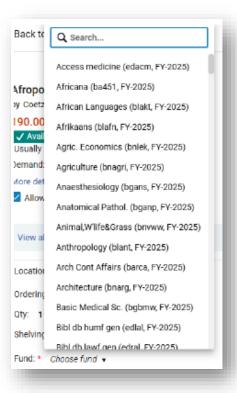


• Select the number of copies you want to order - it is defaulted to 1

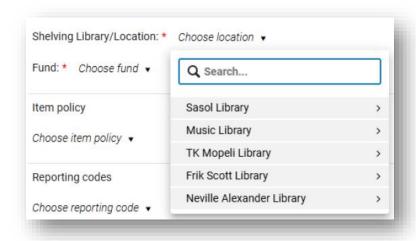




Select the fund code

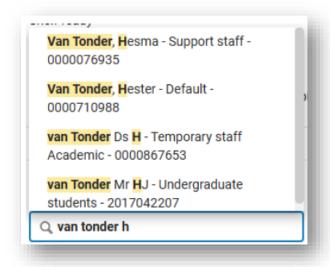


Select your location





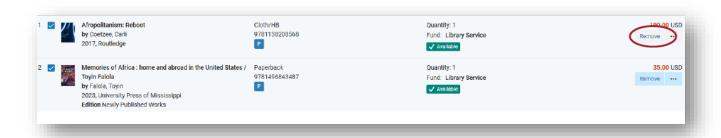
Insert notes (if needed) and add interested user



- Close the window and go back to your order cart
- · Continue with all the books in your car

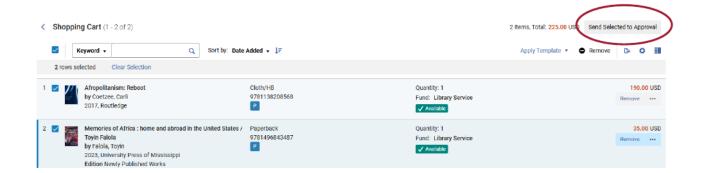
Go to your order cart

- Remove the title(s) you do not want to order
- Mark the titles you want to order

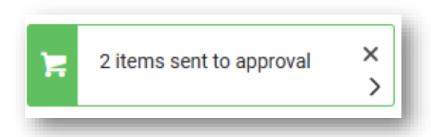




• If done, click on Send Selected to Approval



You will see the message the books have been sent for approval



Selector's guide to searching the Rialto marketplace:

https://knowledge.exlibrisgroup.com/Rialto/Product_Documentation/020Rialto_Selector_Guide/010Searching_the_Rialto_Marketplace

Rialto Search and Ordering video

Having trouble accessing the page?

Send an email to libraryictsupport@ufs.ac.za

Having trouble submitting an order?

Send an email to lisacquisitions@ufs.ac.za